meir.





AVAILABLE FINISHES

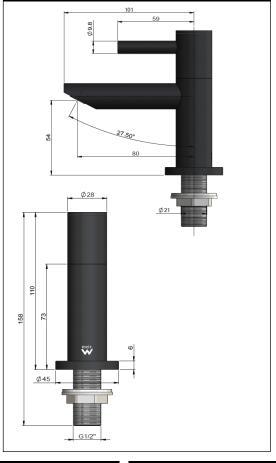
FEATURES

- 10 Year warranty
- Flow rate 9L p/m
- European ceramic cartridge
- Solid brass construction
- Box Weight 0.5 kg

CARE

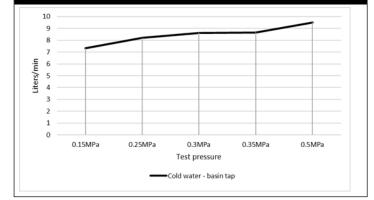
- Do not install tapware using any form of acetone silicones.
- Do not apply physical items (such as tools)directlytoproduct.
- Never use house-hold or commercial detergents, citrus based cleaners, or abrasive cleaners.
- Clean using a mild washing soap solution rinsed, and dry with a soft cloth.
- Check for any product defects before installation.
- Refer to the installation manual for correct installation.

SPECIFICATIONS



TOLERANCES Surface Tolerance Hole Diameter MIN: 22mm MAX: 30mm

FLOW RATE GRAPH

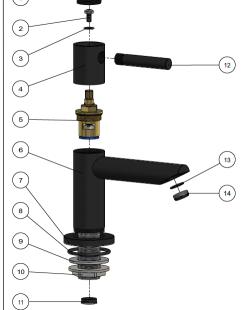


CREDENTIALS

- WaterMark AS/NZS 3718:2005
- 3-star WELS rated

.

EXPLODED VIEW



No	Part Name	
1	Cover Cap	
2	Grub Screw	
3	Washer	
4	Round Handle	
5	Cartridge	
6	Body	
7	Base	
8	O-ring	
Ø	1/2 Washer	
10	Plastic Nut	
11	Water controler	
12	Pin Lever	
13	Flat Washer	
14	Aerator	