MA02-400 WALL SHOWER ARM

meir.

MATTE BLACK MA02-400

CHROME MA02-400-C CHAMPAGNE MA02-400 -CH TIGER BRONZE MA02-400 -PVDBB BRUSHED NICKEL MA02-400 -PVDBN

AVAILABLE FINISHES

FEATURES


- 10 Year warranty
- Solid brass construction
- Box Weight 0.7kg
- 68mm long 1/2" threaded adapter included

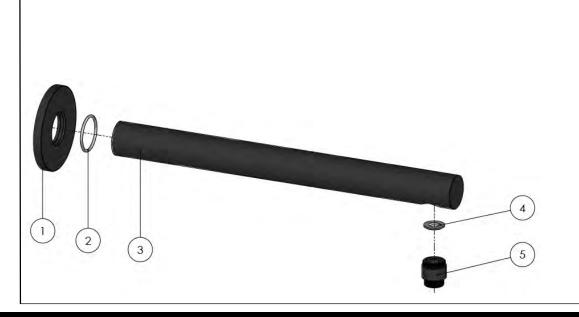
CARE

- Do not install tapware using any form of acetone silicones.
- Do not apply physical items (such as tools) directly to product.
- Never use house-hold or commercial detergents, citrus based cleaners, or abrasive cleaners.
- Clean using a mild washing soap solution rinsed, and dry with a soft cloth.
- Check for any product defects before installation.

EXPLODED VIEW

 Refer to the installation manual for correct installation.





Item	•
1	Back plate
2	O-ring
3	Shower arm
4	Flat washer
5	Connector

MATTE BLACK MH04

CHROME MH04-C CHAMPAGNE MH04-CH TIGER BRONZE MH04-BB BRUSHED NICKEL MH04-PVDBN

AVAILABLE FINISHES



FEATURES

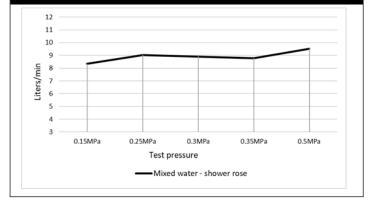
- 10 Year warranty
- Flow rate 9L p/m
- · Solid brass construction
- Box Weight 1.1 Kg

CARE

- Do not install tapware using any form of acetone silicones.
- Do not apply physical items (such as tools) directly to product.
- Never use house-hold or commercial detergents, citrus based cleaners, or abrasive cleaners.
- Clean using a mild washing soap solution rinsed, and dry with a soft cloth.
- Check for any product defects before installation.
- Refer to the installation manual for correct installation.

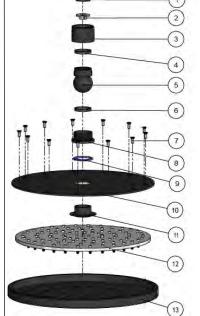
\$\frac{\phi}{\phi} \frac{\phi}{\phi} \frac{\phi}

FLOW RATE GRAPH



CREDENTIALS

- Watermark AS/NZS3718WMKA25013
- Wels Rated 3 Star



No.	Part Name
ŧ	Strainer
2	Flow Controller
3	Nut
4	Wearing Ring
5	Universal Ball
6	Wearing Ring
7	Screw
8	Connet Nut
9	O-ring
10	Cover Plate
11	Connector
12	Rubber Gasket
13	Plate

MATTE BLACK MH05

CHROME MH05-C CHAMPAGNE MH05-CH TIGER BRONZE MH05-BB BRUSHED NICKEL MH05-PVDBN

AVAILABLE FINISHES

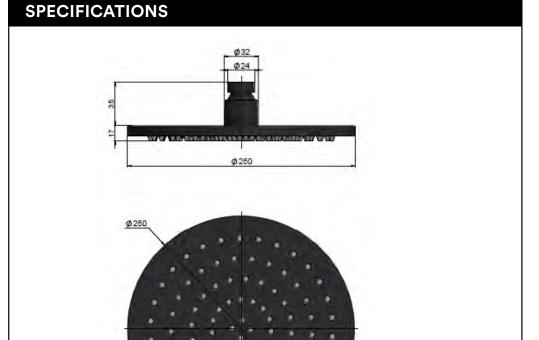


FEATURES

- 10 Year warranty
- Flow rate 9L p/m
- · Solid brass construction
- Box Weight 1.4 Kg

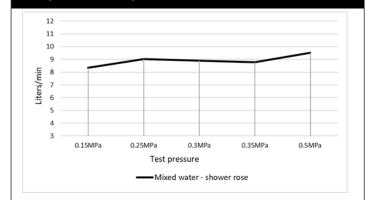
CARE

- Do not install tapware using any form of acetone silicones.
- Do not apply physical items (such as tools) directly to product.
- Never use house-hold or commercial detergents, citrus based cleaners, or abrasive cleaners.
- Clean using a mild washing soap solution rinsed, and dry with a soft cloth.
- Check for any product defects before installation.
- Refer to the installation manual for correct installation.



EXPLODED VIEW

FLOW RATE GRAPH



CREDENTIALS

- Watermark AS/NZS3718WMKA25013
- Wels Rated 3 Star

Part Name Flow Controller 2 3 Nut 4 Wearing Ring 5 Universal Ball 6 Wearing Ring 7 Screw 8 Connet Nut 9 O-ring 10 Cover Plate 11 Connector 12 Rubber Gasket

MATTE BLACK MH06

CHROME MH06-C CHAMPAGNE MH06-CH TIGER BRONZE MH06-BB BRUSHED NICKEL MH06-PVDBN

AVAILABLE FINISHES

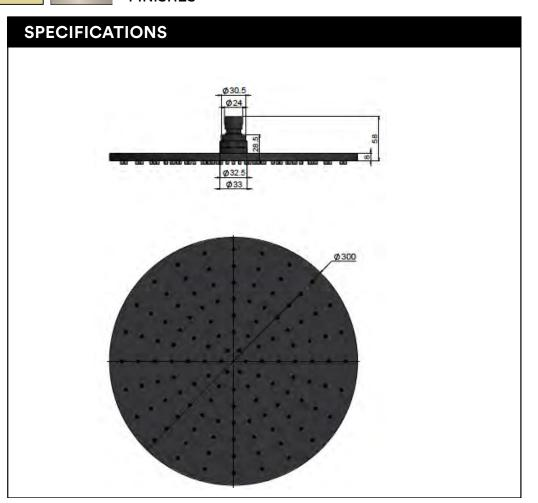


FEATURES

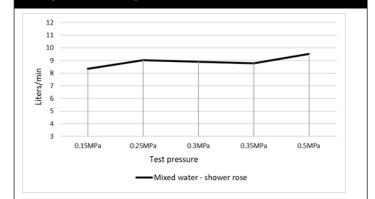
- 10 Year warranty
- Flow rate 9L p/m
- · Solid Brass construction
- Box Weight 2.0 Kg

CARE

- Do not install tapware using any form of acetone silicones.
- Do not apply physical items (such as tools) directly to product.
- Never use house-hold or commercial detergents, citrus based cleaners, or abrasive cleaners.
- Clean using a mild washing soap solution rinsed, and dry with a soft cloth.
- Check for any product defects before installation.
- Refer to the installation manual for correct installation.

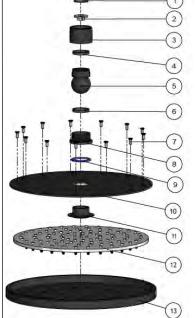


FLOW RATE GRAPH



CREDENTIALS

- Watermark AS/NZS3718WMKA25013
- Wels Rated 3 Star



No.	Part Name
1	Strainer
2	Flow Controller
3	Nut
4	Wearing Ring
5	Universal Ball
6	Wearing Ring
7	Screw
8	Connet Nut
9	O-ring
10	Cover Plate
11	Connector
12	Rubber Gasket
13	Plate

MWO7TS-FIN WALL MIXER DIVERTER FINISH KIT

melr.

MATTE BLACK MW07TS-FIN CHROME MW07TS-FIN -C CHAMPAGNE MW07TS-FIN -CH TIGER BRONZE MW07TS-FIN -BB BRUSHED NICKEL MW07TS-FIN -PVDBN

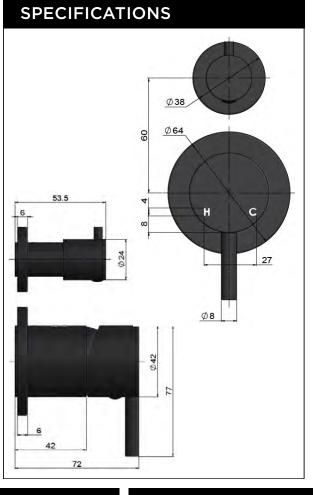
AVAILABLE FINISHES

FEATURES

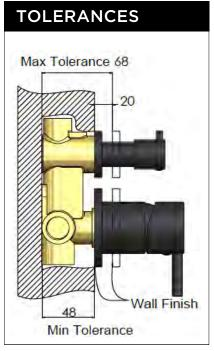
- 10 Year warranty
- Flow rate 18L p/m
- European components and cartridge
- · Reinforced rubber seal and lining
- · Solid brass construction

CARE

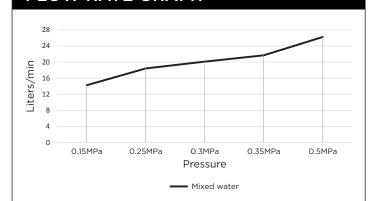
- Do not install tapware using any form of acetone silicones.
- Do not apply physical items (such as tools)directlytoproduct.
- Never use house-hold or commercial detergents, citrus based cleaners, or abrasive cleaners.
- Clean using a mild washing soap solution rinsed, and dry with a soft cloth.
- Check for any product defects before installation.
- Refer to the installation manual for correct installation.





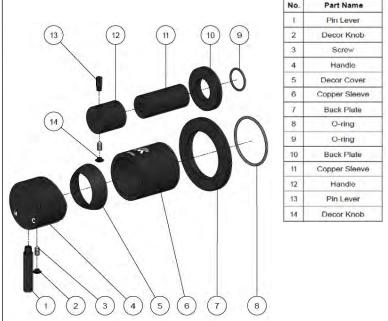


FLOW RATE GRAPH



CREDENTIALS

Watermark AS/NZS 3718WMKA25013



MW27BDY WALL DIVERTER CONCEALED PART

melr.



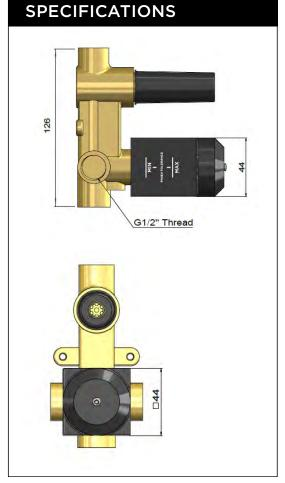
AVAILABLE FINISHES

FEATURES

- 10 Year warranty
- Flow rate 18L p/m
- European components and cartridge
- · Reinforced rubber seal and lining
- · Solid brass construction

CARE

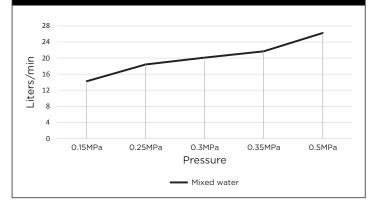
- Do not install tapware using any form of acetone silicones.
- Do not apply physical items (such as tools)directlytoproduct.
- Never use house-hold or commercial detergents, citrus based cleaners, or abrasive cleaners.
- Clean using a mild washing soap solution rinsed, and dry with a soft cloth.
- Check for any product defects before installation.
- Refer to the installation manual for correct installation.





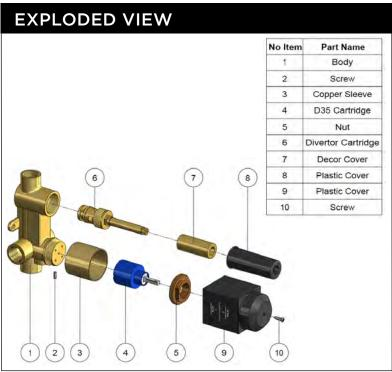


FLOW RATE GRAPH



CREDENTIALS

Watermark AS/NZS 3718WMKA25013



MZO402-R HAND SHOWER RAIL

meir.

MATTE BLACK MZ0402-R

CHROME MZ0402-R-C CHAMPAGNE MZ0402-R-CH TIGER BRONZE MZ0402-R-BB BRUSHED NICKEL MZ0402-R -PVDBN

AVAILABLE FINISHES

FEATURES

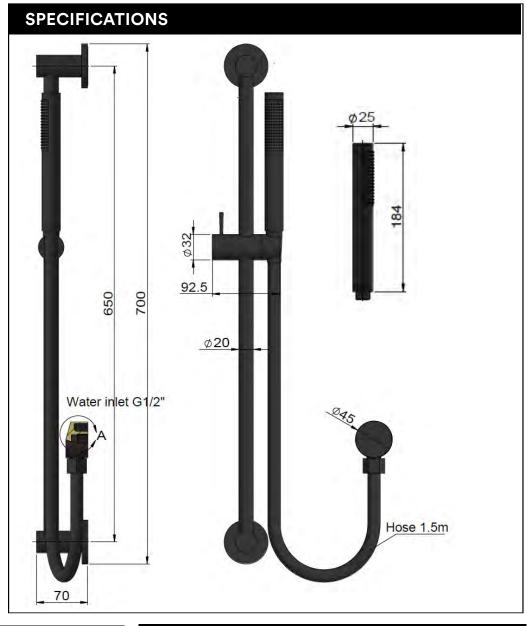
- 10 Year warranty
- Flow rate 6 L p/m
- European components and cartridge
- · Solid brass construction
- Box Weight 2 kg
- 68mm long 1/2" threaded adapter included

CARE

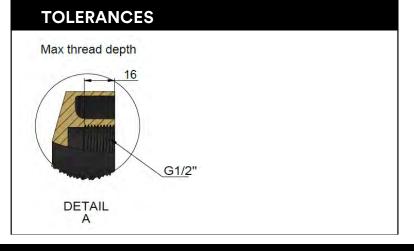
- Do not install tapware using any form of acetone silicones.
- Do not apply physical items (such as tools) directly to product.
- Never use house-hold or commercial detergents, citrus based cleaners, or abrasive cleaners.
- Clean using a mild washing soap solution rinsed, and dry with a soft cloth.
- Check for any product defects before installation.
- Refer to the installation manual for correct installation.

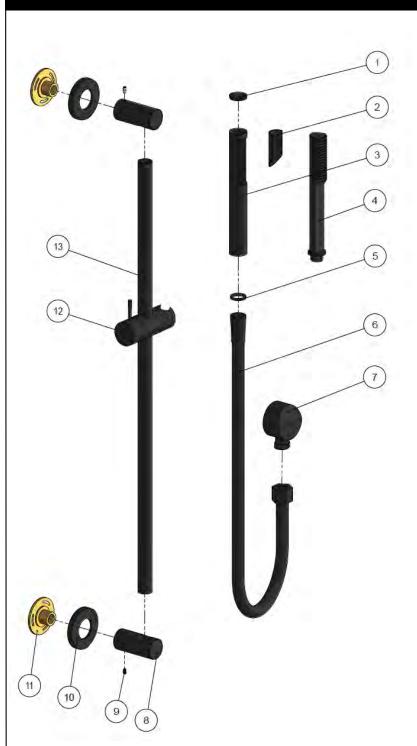
CREDENTIALS

- Watermark AS/NZS3718WMKA25013
- Wels Rated 3 Star



FLOW RATE GRAPH 8 7 6 5 4 2 0.15MPa 0.25MPa 0.3MPa 0.35MPa 0.5MPa Test pressure —Mixed water - hand shower





No	Part Name
1	Cover
2	Fixed Block
3	Body
4	Spray Plate
5	Controller
6	Shower Hose
7	Elbow
8	Base
9	Screw
10	Fixed Seat
11	Base
12	Handle Shower
13	Shower Rail