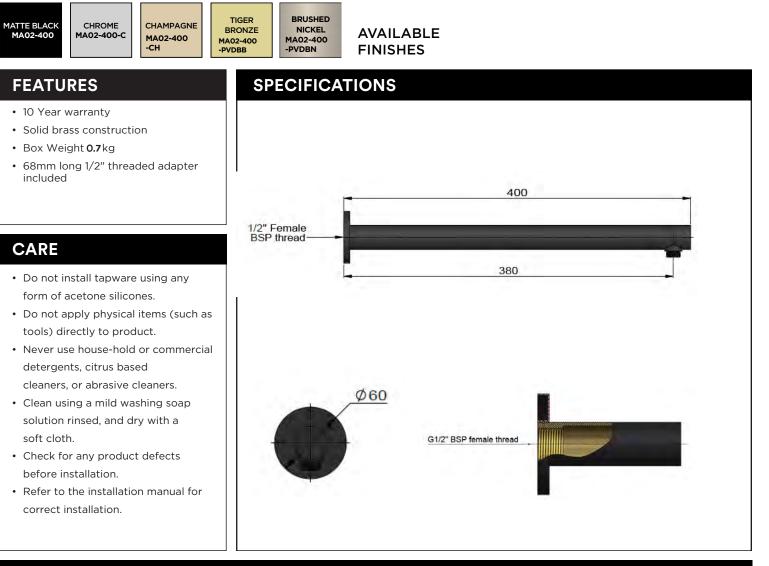
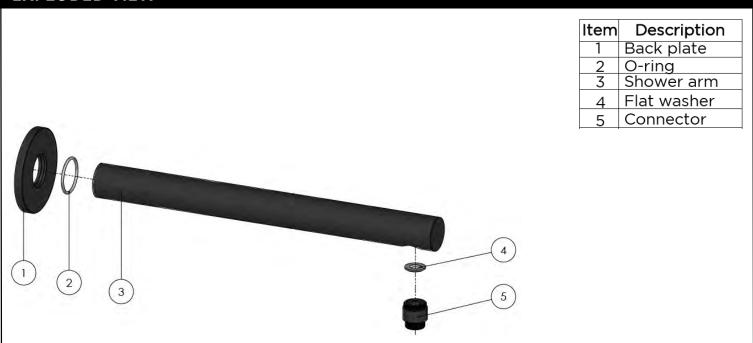
## MA02-400 WALL SHOWER ARM

# meir."

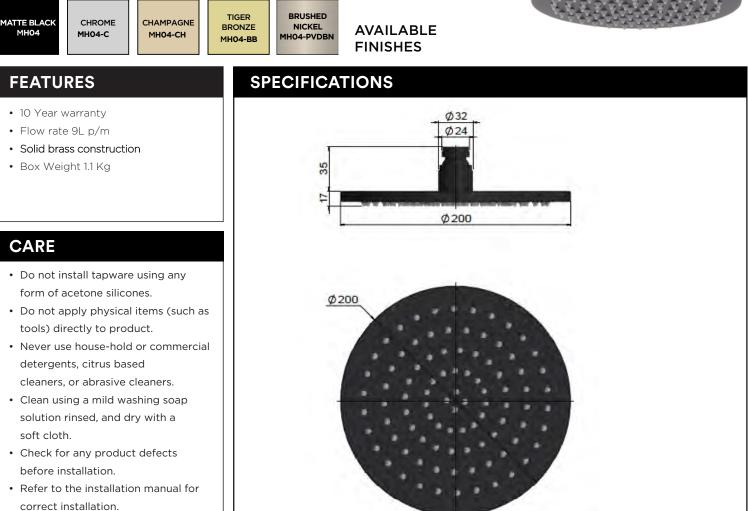




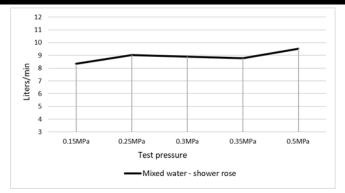


## MHO4 SHOWER ROSE

# meir.®

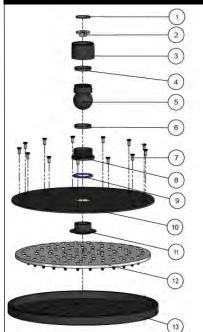


#### FLOW RATE GRAPH



### CREDENTIALS

- Watermark AS/NZS3718WMKA25013
- Wels Rated 3 Star

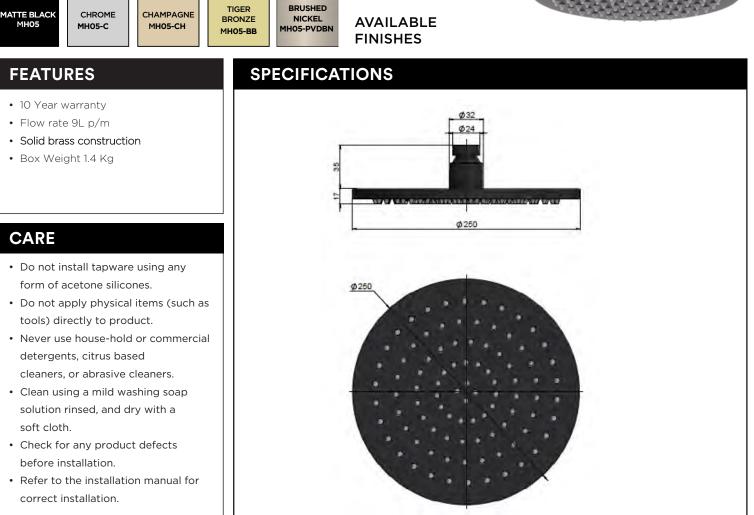


No.	Part Name
1	Strainer
2	Flow Controller
3	Nut
4	Wearing Ring
5	Universal Ball
6	Wearing Ring
7	Screw
8	Connet Nut
9	O-ring
10	Cover Plate
11	Connector
12	Rubber Gasket
13	Plate

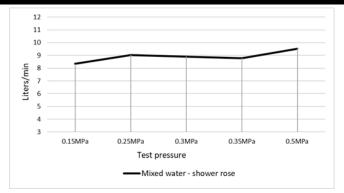


## MH05 SHOWER ROSE

# meir.

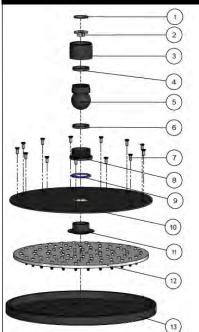


#### FLOW RATE GRAPH



### CREDENTIALS

- Watermark AS/NZS3718WMKA25013
- Wels Rated 3 Star

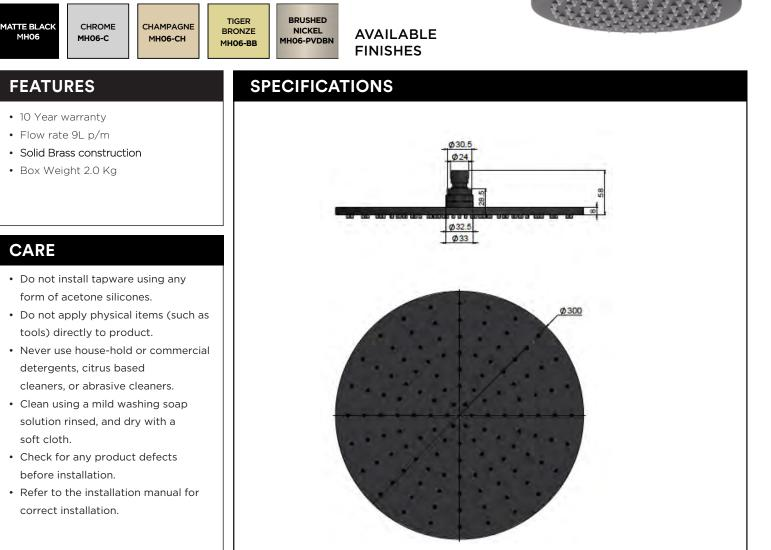


No.	Part Name
t	Strainer
2	Flow Controller
3	Nut
4	Wearing Ring
5	Universal Ball
6	Wearing Ring
7	Screw
8	Connet Nut
9	O-ring
10	Cover Plate
11	Connector
12	Rubber Gasket
13	Plate

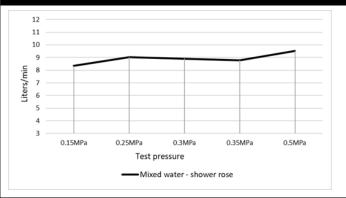


## MH06 SHOWER ROSE

# meir.®



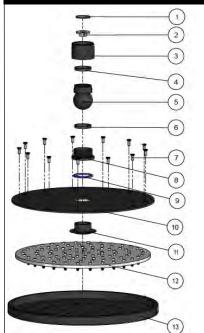
#### FLOW RATE GRAPH



### CREDENTIALS

• Watermark AS/NZS3718WMKA25013

• Wels Rated 3 Star



No.	Part Name
1	Strainer
2	Flow Controller
3	Nut
4	Wearing Ring
5	Universal Ball
6	Wearing Ring
7	Screw
8	Connet Nut
9	O-ring
10	Cover Plate
11	Connector
12	Rubber Gasket
13	Plate

# MTV22 & MTVO2 ROUND THERMOSTATIC MIXER 2-way

# meir.

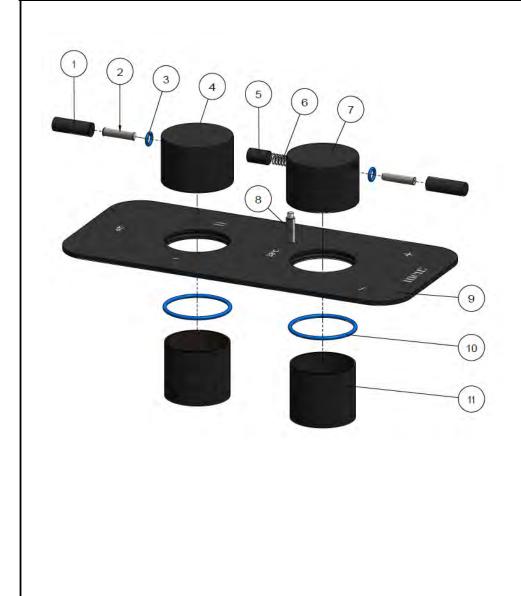
MTV22



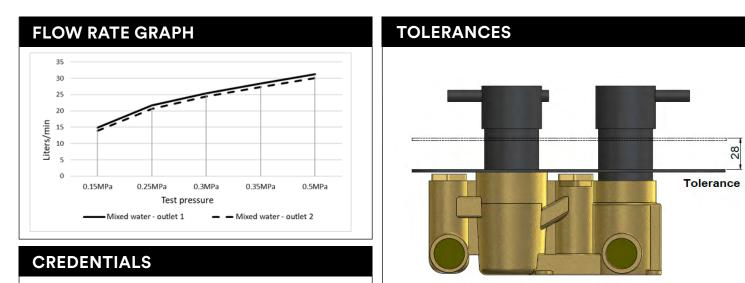
Australian installers to visit the below website before working on the thermostatic mixer valve: https://www.vba.vic.gov.au/plumbing/registrations-licences/thermostatic-mixing-valve

## MTV22 ROUND THERMOSTATIC MIXER 2-way

#### **EXPLODED VIEW**



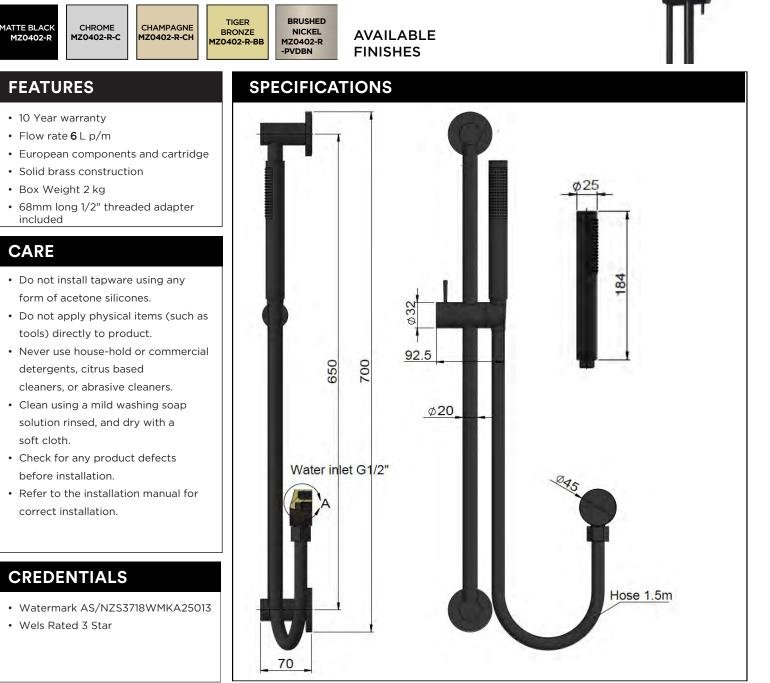
No.	Part Name
1	Pin Lever
2	Screw
3	O-ring
4	Handle
5	Button
6	Spring
7	Handle
8	Positioning Pin
9	Back Plate
10	O-ring
11	Copper Sleeve



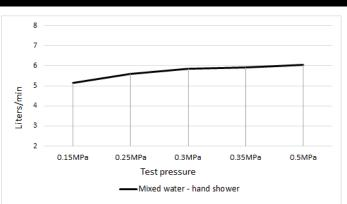
Applying for WRAS

## MZ0402-R HAND SHOWER RAIL

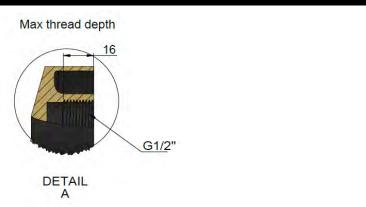
# meir.



### FLOW RATE GRAPH

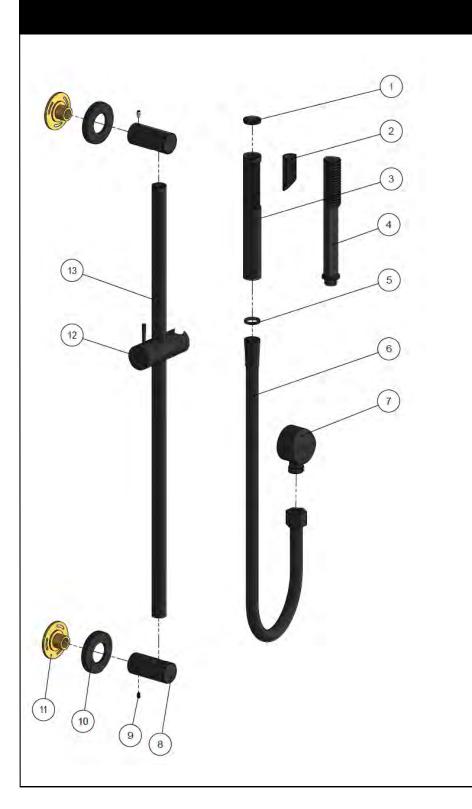


#### TOLERANCES



## MZ0402-R HAND SHOWER RAIL

# meir.



No	Part Name
1	Cover
2	Fixed Block
3	Body
4	Spray Plate
5	Controller
6	Shower Hose
7	Elbow
8	Base
9	Screw
10	Fixed Seat
11	Base
12	Handle Shower
13	Shower Rail