MA02-400 WALL SHOWER ARM

meir.

MATTE BLACK MA02-400

CHROME MA02-400-C CHAMPAGNE MA02-400 -CH TIGER BRONZE MA02-400 -PVDBB BRUSHED NICKEL MA02-400 -PVDBN

AVAILABLE FINISHES

FEATURES


- 10 Year warranty
- Solid brass construction
- Box Weight 0.7kg
- 68mm long 1/2" threaded adapter included

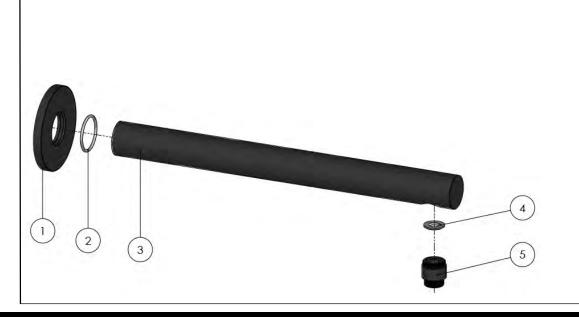
CARE

- Do not install tapware using any form of acetone silicones.
- Do not apply physical items (such as tools) directly to product.
- Never use house-hold or commercial detergents, citrus based cleaners, or abrasive cleaners.
- Clean using a mild washing soap solution rinsed, and dry with a soft cloth.
- Check for any product defects before installation.

EXPLODED VIEW

 Refer to the installation manual for correct installation.





Item	•
1	Back plate
2	O-ring
3	Shower arm
4	Flat washer
5	Connector

meir.

MATTE BLACK MH04

CHROME MH04-C CHAMPAGNE MH04-CH TIGER BRONZE MH04-BB BRUSHED NICKEL MH04-PVDBN

AVAILABLE FINISHES



FEATURES

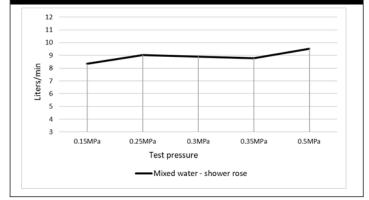
- 10 Year warranty
- Flow rate 9L p/m
- · Solid brass construction
- Box Weight 1.1 Kg

CARE

- Do not install tapware using any form of acetone silicones.
- Do not apply physical items (such as tools) directly to product.
- Never use house-hold or commercial detergents, citrus based cleaners, or abrasive cleaners.
- Clean using a mild washing soap solution rinsed, and dry with a soft cloth.
- Check for any product defects before installation.
- Refer to the installation manual for correct installation.

\$\frac{\phi}{\phi} \frac{\phi}{\phi} \frac{\phi}

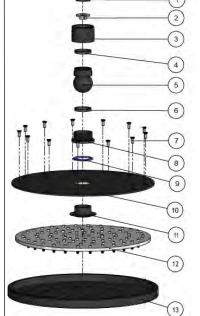
FLOW RATE GRAPH



CREDENTIALS

- Watermark AS/NZS3718WMKA25013
- Wels Rated 3 Star

EXPLODED VIEW



No.	Part Name	
ŧ	Strainer	
2	Flow Controller	
3	Nut	
4	Wearing Ring Universal Ball	
5		
6	Wearing Ring	
7	Screw	
8	Connet Nut	
9	O-ring	
10	Cover Plate	
11	Connector	
12	Rubber Gasket	
13	Plate	

meir.

MATTE BLACK MH05

CHROME MH05-C CHAMPAGNE MH05-CH TIGER BRONZE MH05-BB BRUSHED NICKEL MH05-PVDBN

AVAILABLE FINISHES

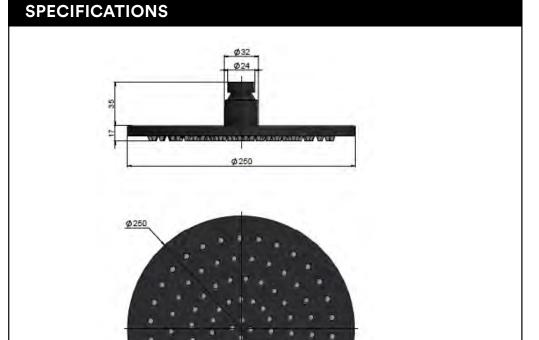


FEATURES

- 10 Year warranty
- Flow rate 9L p/m
- · Solid brass construction
- Box Weight 1.4 Kg

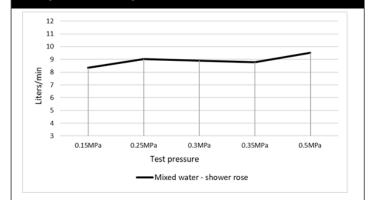
CARE

- Do not install tapware using any form of acetone silicones.
- Do not apply physical items (such as tools) directly to product.
- Never use house-hold or commercial detergents, citrus based cleaners, or abrasive cleaners.
- Clean using a mild washing soap solution rinsed, and dry with a soft cloth.
- Check for any product defects before installation.
- Refer to the installation manual for correct installation.



EXPLODED VIEW

FLOW RATE GRAPH



CREDENTIALS

- Watermark AS/NZS3718WMKA25013
- Wels Rated 3 Star

Part Name Flow Controller 2 3 Nut 4 Wearing Ring 5 Universal Ball 6 Wearing Ring 7 Screw 8 Connet Nut 9 O-ring 10 Cover Plate 11 Connector 12 Rubber Gasket

meir.

MATTE BLACK MH06

CHROME MH06-C CHAMPAGNE MH06-CH TIGER BRONZE MH06-BB BRUSHED NICKEL MH06-PVDBN

AVAILABLE FINISHES

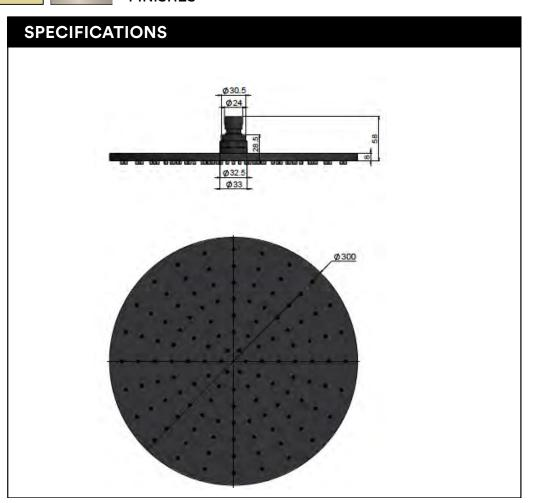


FEATURES

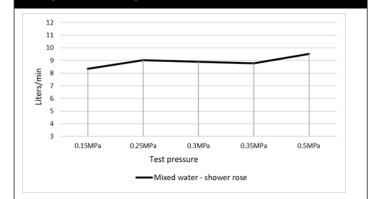
- 10 Year warranty
- Flow rate 9L p/m
- · Solid Brass construction
- Box Weight 2.0 Kg

CARE

- Do not install tapware using any form of acetone silicones.
- Do not apply physical items (such as tools) directly to product.
- Never use house-hold or commercial detergents, citrus based cleaners, or abrasive cleaners.
- Clean using a mild washing soap solution rinsed, and dry with a soft cloth.
- Check for any product defects before installation.
- Refer to the installation manual for correct installation.



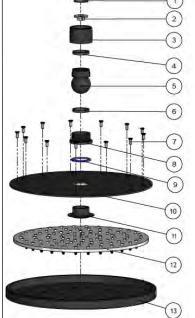
FLOW RATE GRAPH



CREDENTIALS

- Watermark AS/NZS3718WMKA25013
- Wels Rated 3 Star

EXPLODED VIEW



No.	Part Name	
1	Strainer	
2	Flow Controller	
3	Nut	
4	Wearing Ring	
5	Universal Ball	
6	Wearing Ring	
7	Screw	
8	Connet Nut	
9	O-ring	
10	Cover Plate	
11	Connector	
12	Rubber Gasket	
13	Plate	

MWO7TS-FIN WALL MIXER DIVERTER FINISH KIT

melr.

MATTE BLACK MW07TS-FIN CHROME MW07TS-FIN -C CHAMPAGNE MW07TS-FIN -CH TIGER BRONZE MW07TS-FIN -BB BRUSHED NICKEL MW07TS-FIN -PVDBN

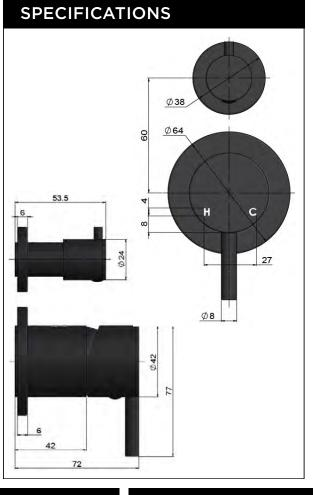
AVAILABLE FINISHES

FEATURES

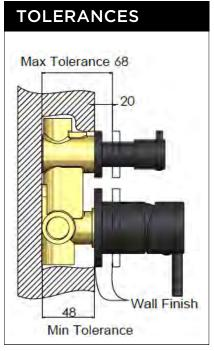
- 10 Year warranty
- Flow rate 18L p/m
- European components and cartridge
- · Reinforced rubber seal and lining
- · Solid brass construction

CARE

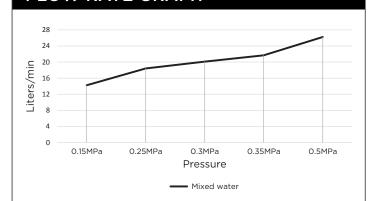
- Do not install tapware using any form of acetone silicones.
- Do not apply physical items (such as tools)directlytoproduct.
- Never use house-hold or commercial detergents, citrus based cleaners, or abrasive cleaners.
- Clean using a mild washing soap solution rinsed, and dry with a soft cloth.
- Check for any product defects before installation.
- Refer to the installation manual for correct installation.







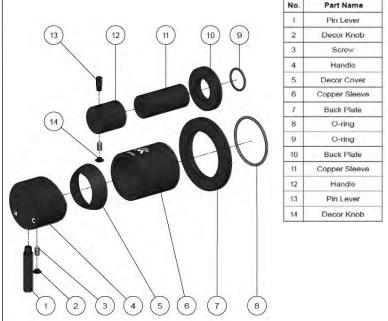
FLOW RATE GRAPH



CREDENTIALS

Watermark AS/NZS 3718WMKA25013

EXPLODED VIEW



MW27BDY WALL DIVERTER CONCEALED PART

melr.



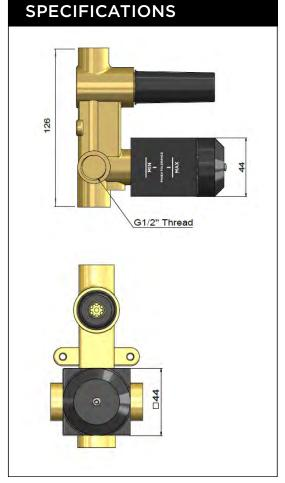
AVAILABLE FINISHES

FEATURES

- 10 Year warranty
- Flow rate 18L p/m
- European components and cartridge
- · Reinforced rubber seal and lining
- · Solid brass construction

CARE

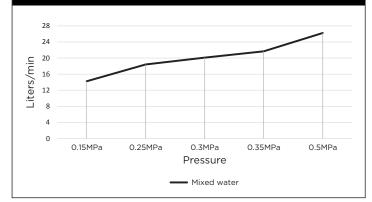
- Do not install tapware using any form of acetone silicones.
- Do not apply physical items (such as tools)directlytoproduct.
- Never use house-hold or commercial detergents, citrus based cleaners, or abrasive cleaners.
- Clean using a mild washing soap solution rinsed, and dry with a soft cloth.
- Check for any product defects before installation.
- Refer to the installation manual for correct installation.





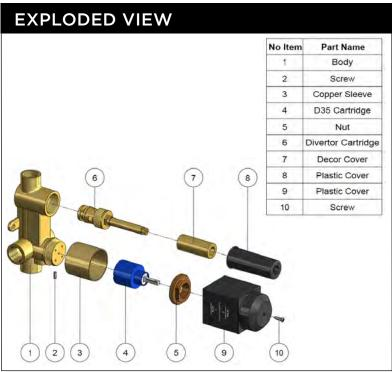


FLOW RATE GRAPH



CREDENTIALS

Watermark AS/NZS 3718WMKA25013



MZ06-R HAND SHOWER

meir.

MATTE BLACK MZ06-R

CHROME MZ06-R-C CHAMPAGNE MZ06-R-CH TIGER BRONZE MZ06-R-BB

BRUSHED NICKEL MZ06-R -PVDBN

AVAILABLE FINISHES

FEATURES

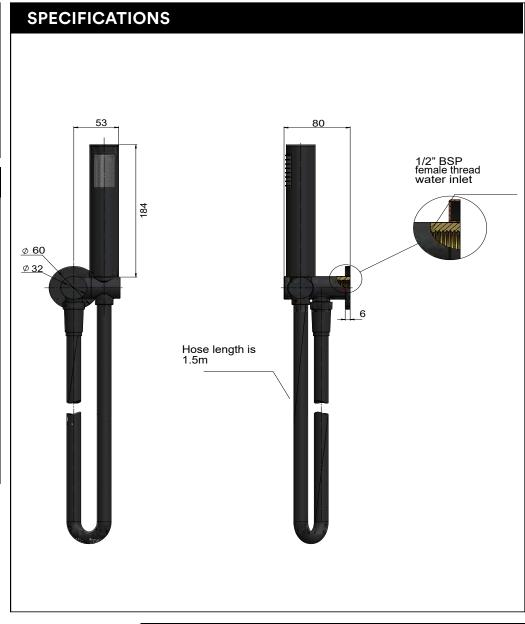
- 10 Year warranty
- Flow rate 6 L p/m
- · Solid brass construction
- · Box Weight 1.06 kg
- 68mm long 1/2" threaded adapter included

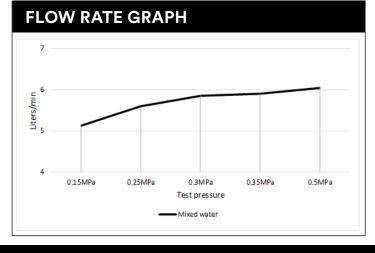
CARE

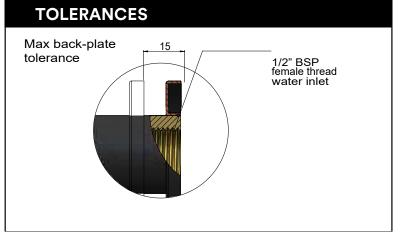
- Do not install tapware using any form of acetone silicones.
- Do not apply physical items (such as tools) directly to product.
- Never use house-hold or commercial detergents, citrus based cleaners, or abrasive cleaners.
- Clean using a mild washing soap solution rinsed, and dry with a soft cloth.
- Check for any product defects before installation.
- Refer to the installation manual for correct installation.

CREDENTIALS

- Watermark AS/NZS3718WMKA25013
- Wels Rated 3 Star







melr.

EXPLODED VIEW

Handle Shower Water Flow Controller Shower Hose Screw Wear Ring Bracket Wear RIng Screw Bracket Base O-Ring		
Shower Hose Screw Wear Ring Bracket Wear RIng Screw Bracket Base		
Screw Wear Ring Bracket Wear Ring Screw Bracket Base		
Wear Ring Bracket Wear Ring Screw Bracket Base		
Bracket Wear Ring Screw Bracket Base		
Wear Ring Screw Bracket Base		
Screw Bracket Base		
Bracket Base		
O-Ring		
Back Plate		
Threaded Adapter		
Protective Sleeve		
Check Valve		
(14) (13) (12) (11) (16) (1	9 8 7	
	Check Valve	Check Valve (14) (13) (12) (11) (16) (10) (19) (18) (19)



NOTE: The hose end caps of parts (3,6) are made from a special hardened plastic to prevent the brass mount (8) from scratching.