MAO7-150 CEILING SHOWER ARM

meir.

MATTE BLACK MA07-150

CHROME MA07-150-C CHAMPAGNE MA07-150-CH TIGER BRONZE MA07-150-BB BRUSHED NICKEL MA07-150 -PVDBN

AVAILABLE FINISHES

FEATURES

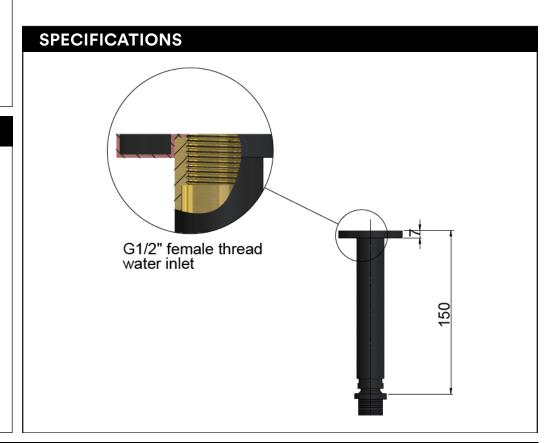
- 10 Year warranty
- Solid brass construction
- Box Weight 0.5kg
- 68mm long 1/2" threaded adapter included

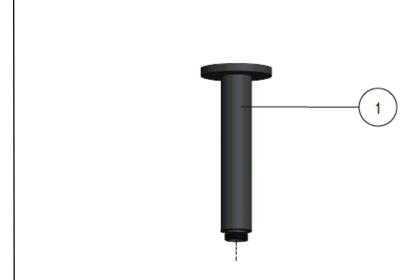
CARE

- Do not install tapware using any form of acetone silicones.
- Do not apply physical items (such as tools) directly to product.
- Never use house-hold or commercial detergents, citrus based cleaners, or abrasive cleaners.
- Clean using a mild washing soap solution rinsed, and dry with a soft cloth.
- Check for any product defects before installation.

EXPLODED VIEW

 Refer to the installation manual for correct installation.





No.	Part Name
1	Ceiling Arm

MAO7-300 CEILING SHOWER ARM

meir.

MATTE BLACK MA07-300

CHROME MA07-300-C CHAMPAGNE MA07-300-CH TIGER BRONZE MA07-300-BB

BRUSHED NICKEL MA07-300 -PVDBN

AVAILABLE FINISHES

FEATURES

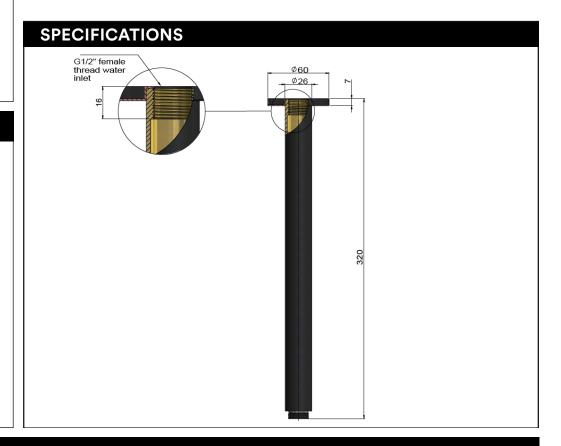
- 10 Year warranty
- Solid brass construction
- · Box Weight 0.6kg
- 68mm long 1/2" threaded adapter included

CARE

- Do not install tapware using any form of acetone silicones.
- Do not apply physical items (such as tools) directly to product.
- Never use house-hold or commercial detergents, citrus based cleaners, or abrasive cleaners.
- Clean using a mild washing soap solution rinsed, and dry with a soft cloth.
- Check for any product defects before installation.

EXPLODED VIEW

 Refer to the installation manual for correct installation.



No.	Part Name
1	Ceiling Arm

meir.

MATTE BLACK MH04

CHROME MH04-C CHAMPAGNE MH04-CH TIGER BRONZE MH04-BB BRUSHED NICKEL MH04-PVDBN

AVAILABLE FINISHES



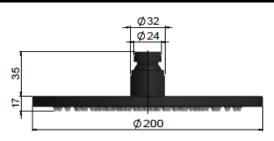
FEATURES

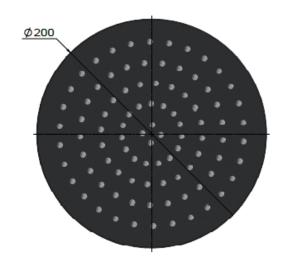
- 10 Year warranty
- Flow rate 9L p/m
- · Solid brass construction
- Box Weight 1.1 Kg

CARE

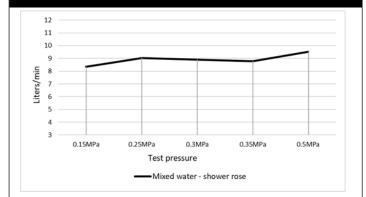
- Do not install tapware using any form of acetone silicones.
- Do not apply physical items (such as tools) directly to product.
- Never use house-hold or commercial detergents, citrus based cleaners, or abrasive cleaners.
- Clean using a mild washing soap solution rinsed, and dry with a soft cloth.
- Check for any product defects before installation.
- Refer to the installation manual for correct installation.

SPECIFICATIONS



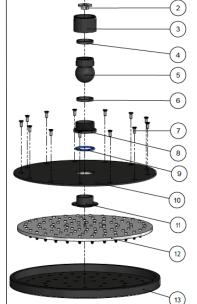


FLOW RATE GRAPH



CREDENTIALS

- Watermark AS/NZS3718WMKA25013
- Wels Rated 3 Star



No.	Part Name
1	Strainer
2	Flow Controller
3	Nut
4	Wearing Ring
5	Universal Ball
6	Wearing Ring
7	Screw
8	Connet Nut
9	O-ring
10	Cover Plate
11	Connector
12	Rubber Gasket
13	Plate

meir.

MATTE BLACK MH05

CHROME MH05-C CHAMPAGNE MH05-CH TIGER BRONZE MH05-BB BRUSHED NICKEL MH05-PVDBN

AVAILABLE FINISHES



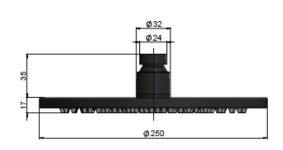
FEATURES

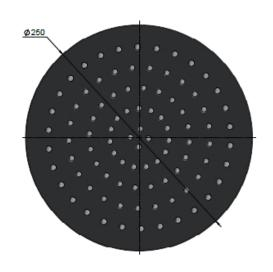
- 10 Year warranty
- Flow rate 9L p/m
- · Solid brass construction
- Box Weight 1.4 Kg

CARE

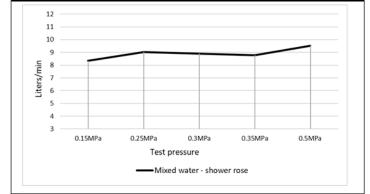
- Do not install tapware using any form of acetone silicones.
- Do not apply physical items (such as tools) directly to product.
- Never use house-hold or commercial detergents, citrus based cleaners, or abrasive cleaners.
- Clean using a mild washing soap solution rinsed, and dry with a soft cloth.
- Check for any product defects before installation.
- Refer to the installation manual for correct installation.

SPECIFICATIONS



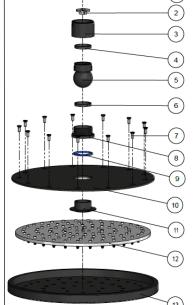


FLOW RATE GRAPH



CREDENTIALS

- Watermark AS/NZS3718WMKA25013
- Wels Rated 3 Star



No.	Part Name
1	Strainer
2	Flow Controller
3	Nut
4	Wearing Ring
5	Universal Ball
6	Wearing Ring
7	Screw
8	Connet Nut
9	O-ring
10	Cover Plate
11	Connector
12	Rubber Gasket
13	Plate

meir.

MATTE BLACK MH06

CHROME MH06-C CHAMPAGNE MH06-CH TIGER BRONZE MH06-BB BRUSHED NICKEL MH06-PVDBN

AVAILABLE FINISHES

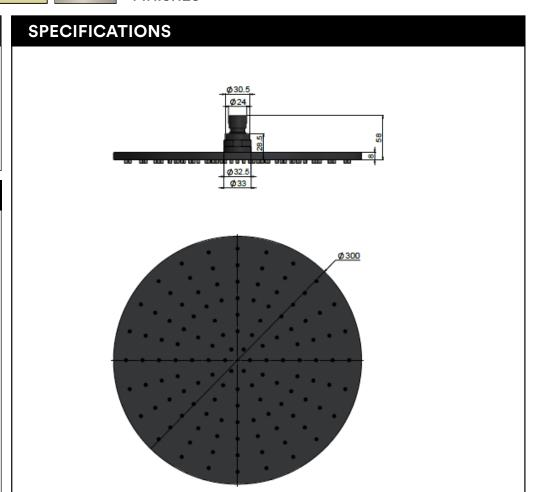


FEATURES

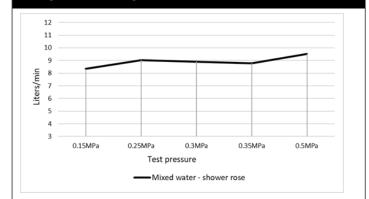
- 10 Year warranty
- Flow rate 9L p/m
- · Solid Brass construction
- Box Weight 2.0 Kg

CARE

- Do not install tapware using any form of acetone silicones.
- Do not apply physical items (such as tools) directly to product.
- Never use house-hold or commercial detergents, citrus based cleaners, or abrasive cleaners.
- Clean using a mild washing soap solution rinsed, and dry with a soft cloth.
- Check for any product defects before installation.
- Refer to the installation manual for correct installation.

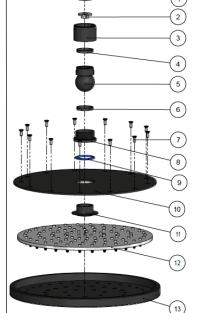


FLOW RATE GRAPH



CREDENTIALS

- Watermark AS/NZS3718WMKA25013
- Wels Rated 3 Star



No.	Part Name
1	Strainer
2	Flow Controller
3	Nut
4	Wearing Ring
5	Universal Ball
6	Wearing Ring
7	Screw
8	Connet Nut
9	O-ring
10	Cover Plate
11	Connector
12	Rubber Gasket
13	Plate

MW07-FIN WALL MIXER DIVERTER FINISH KIT

mell.

MATTE BLACK MW07-FIN

CHROME MW0**7-FIN-**C CHAMPAGNE MW07-FIN-CH TIGER
BRONZE
MW07-FIN
-BB
-PVI

BRUSHED NICKEL MW07-FIN -PVDBN

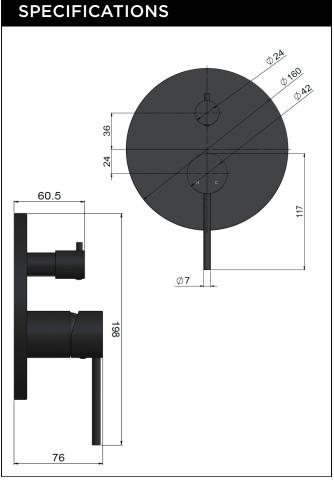
AVAILABLE FINISHES

FEATURES

- 10 Year warranty
- Flow rate 18L p/m
- European components and cartridge
- · Reinforced rubber seal and lining
- · Solid brass construction

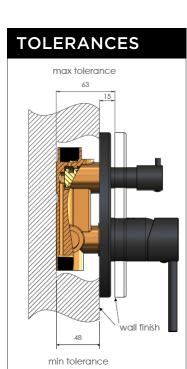
CARE

- Do not install tapware using any form of acetone silicones.
- Do not apply physical items (such as tools)directlytoproduct.
- Never use house-hold or commercial detergents, citrus based cleaners, or abrasive cleaners.
- Clean using a mild washing soap solution rinsed, and dry with a soft cloth.
- Check for any product defects before installation.
- Refer to the installation manual for correct installation.

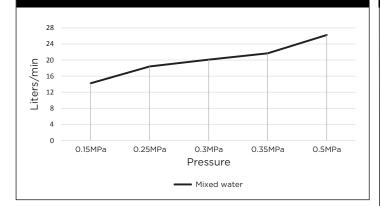


7

EXPLODED VIEW



FLOW RATE GRAPH



CREDENTIALS

Watermark AS/NZS 3718WMKA25013

No. Item **Part Name** Handle 2 Decor Knob 3 **Grub Screw** 4 Decor Cover 5 Cartridge Sleeve 6 Back Plate 9 (10) 7 Rubber Ring 8 Rubber Ring 9 Cartridge Sleeve 10 Handle Pin Lever Decor Knob 12 12

MW27BDY WALL DIVERTER CONCEALED PART

melr.



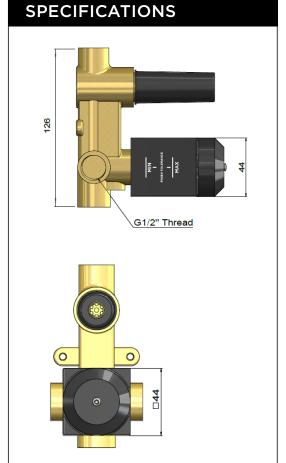
AVAILABLE FINISHES

FEATURES

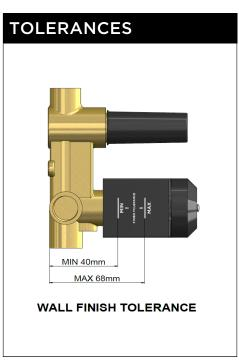
- 10 Year warranty
- Flow rate 18L p/m
- European components and cartridge
- · Reinforced rubber seal and lining
- · Solid brass construction

CARE

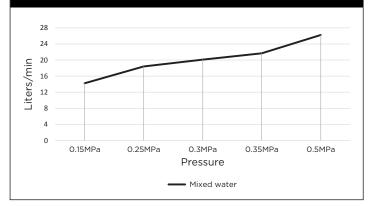
- Do not install tapware using any form of acetone silicones.
- Do not apply physical items (such as tools)directlytoproduct.
- Never use house-hold or commercial detergents, citrus based cleaners, or abrasive cleaners.
- Clean using a mild washing soap solution rinsed, and dry with a soft cloth.
- Check for any product defects before installation.
- Refer to the installation manual for correct installation.





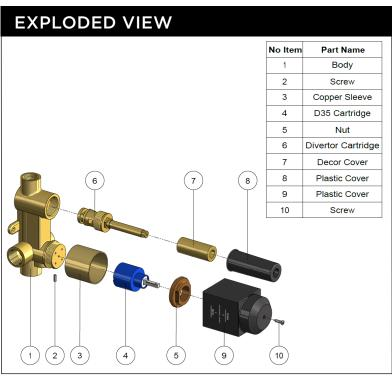


FLOW RATE GRAPH



CREDENTIALS

Watermark AS/NZS 3718WMKA25013



MZO402-R HAND SHOWER RAIL

meir.

MATTE BLACK MZ0402-R

CHROME MZ0402-R-C CHAMPAGNE MZ0402-R-CH TIGER BRONZE MZ0402-R-BB BRUSHED NICKEL MZ0402-R -PVDBN

AVAILABLE FINISHES

FEATURES

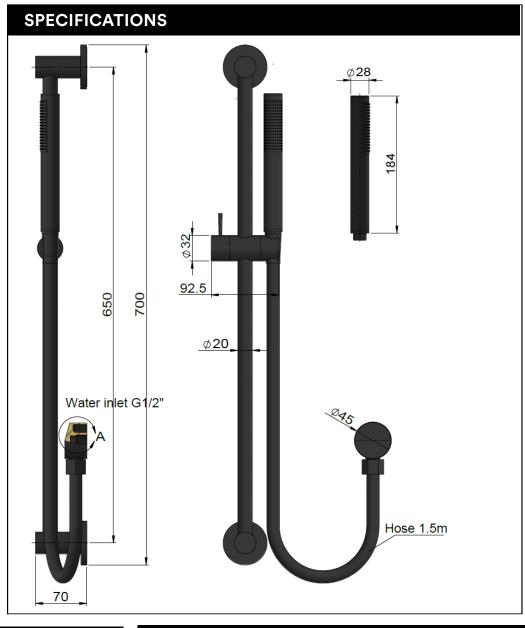
- 10 Year warranty
- Flow rate 6 L p/m
- European components and cartridge
- · Solid brass construction
- Box Weight 2 kg
- 68mm long 1/2" threaded adapter included

CARE

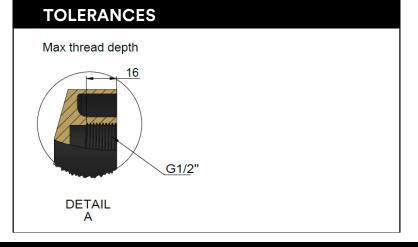
- Do not install tapware using any form of acetone silicones.
- Do not apply physical items (such as tools) directly to product.
- Never use house-hold or commercial detergents, citrus based cleaners, or abrasive cleaners.
- Clean using a mild washing soap solution rinsed, and dry with a soft cloth.
- Check for any product defects before installation.
- Refer to the installation manual for correct installation.

CREDENTIALS

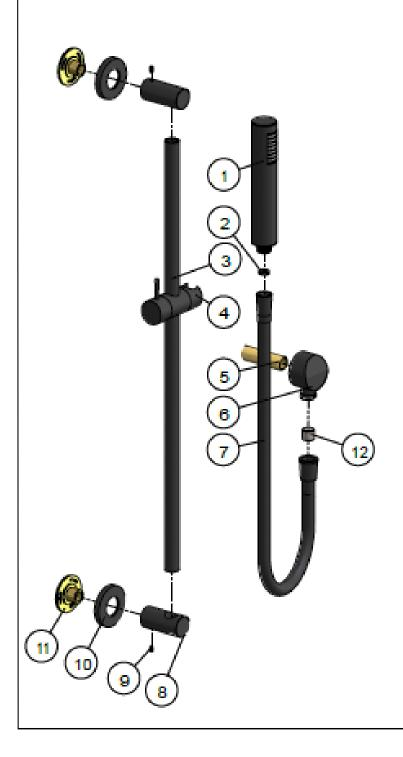
- Watermark AS/NZS3718WMKA25013
- Wels Rated 3 Star



FLOW RATE GRAPH 8 7 6 5 9 0.15MPa 0.25MPa 0.3MPa 0.35MPa 0.5MPa Test pressure —Mixed water - hand shower



melr.



Part Name
Hand Shower
Flow Controller
Shower Rail
Shower Bracket
Threaded Adapter
Elbow
Shower Hose
Base
Screw
Back Plate
Mounting Base
Check Valve