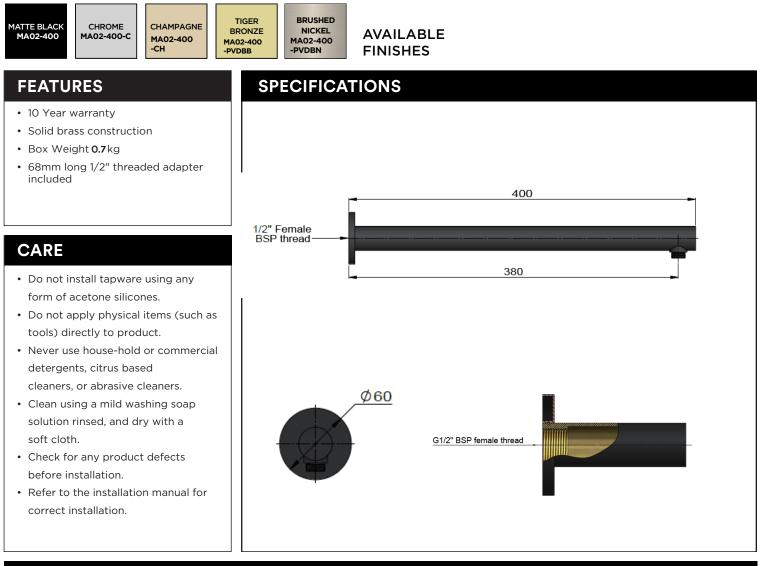
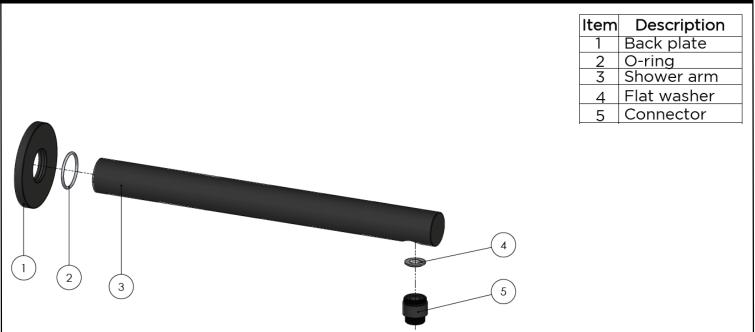
## MA02-400 WALL SHOWER ARM

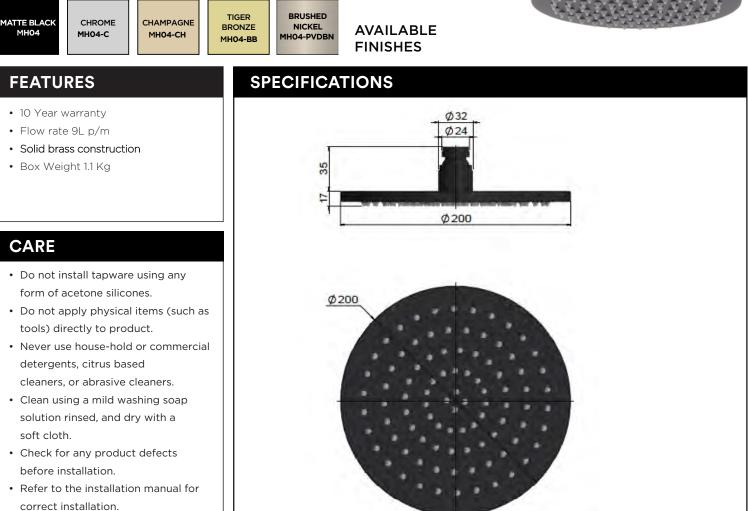
## meir."



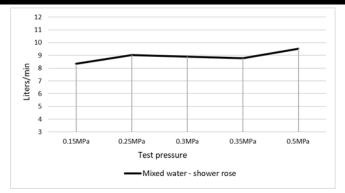


## MHO4 SHOWER ROSE

## meir.®

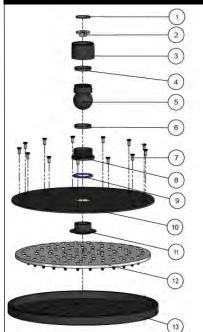


### FLOW RATE GRAPH



## CREDENTIALS

- Watermark AS/NZS3718WMKA25013
- Wels Rated 3 Star

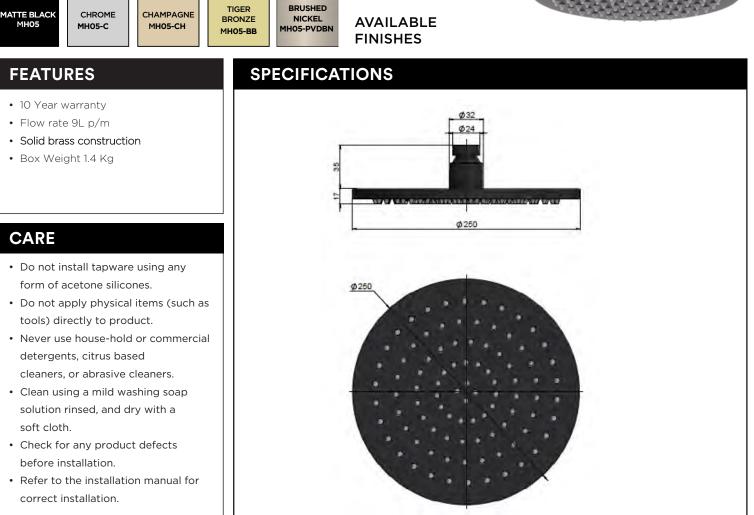


No.	Part Name
1	Strainer
2	Flow Controller
3	Nut
4	Wearing Ring
5	Universal Ball
6	Wearing Ring
7	Screw
8	Connet Nut
9	O-ring
10	Cover Plate
11	Connector
12	Rubber Gasket
13	Plate

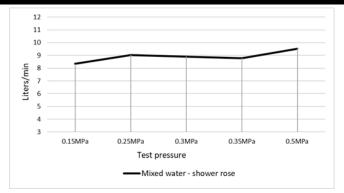


## MH05 SHOWER ROSE

## meir.

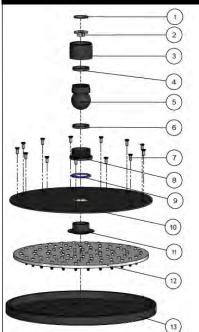


### FLOW RATE GRAPH



## CREDENTIALS

- Watermark AS/NZS3718WMKA25013
- Wels Rated 3 Star

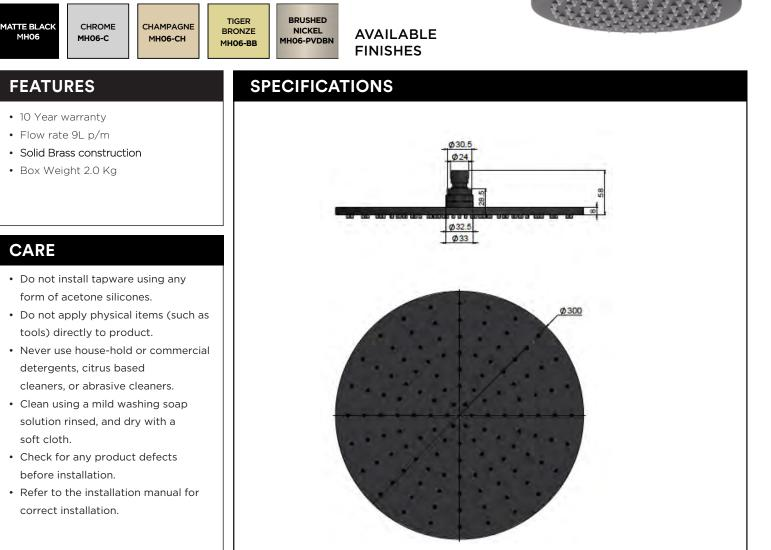


No.	Part Name
t	Strainer
2	Flow Controller
3	Nut
4	Wearing Ring
5	Universal Ball
6	Wearing Ring
7	Screw
8	Connet Nut
9	O-ring
10	Cover Plate
11	Connector
12	Rubber Gasket
13	Plate

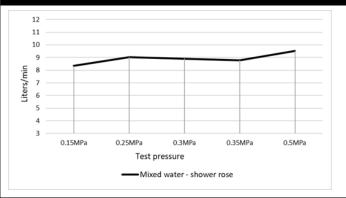


## MH06 SHOWER ROSE

## meir.®



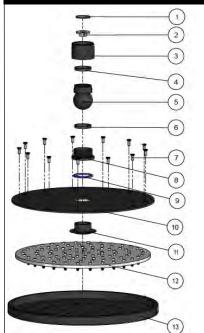
### FLOW RATE GRAPH



## CREDENTIALS

• Watermark AS/NZS3718WMKA25013


• Wels Rated 3 Star



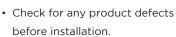
No.	Part Name
1	Strainer
2	Flow Controller
3	Nut
4	Wearing Ring
5	Universal Ball
6	Wearing Ring
7	Screw
8	Connet Nut
9	O-ring
10	Cover Plate
11	Connector
12	Rubber Gasket
13	Plate

## MW03S-FIN WALL MIXER FINISH KIT

## meir.

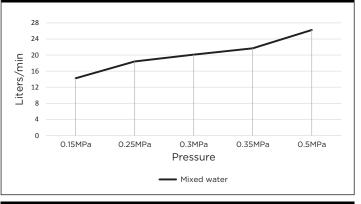


8



• Refer to the installation manual for correct installation.

## FLOW RATE GRAPH

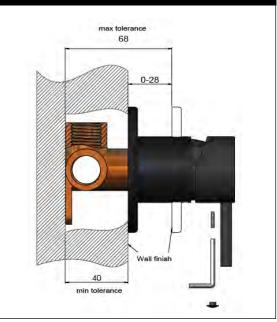


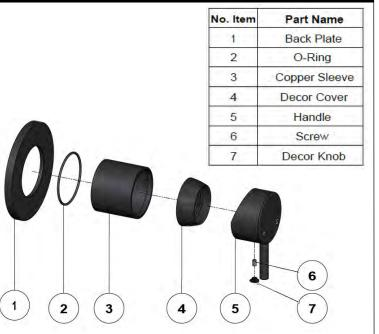
## CREDENTIALS

• Watermark AS/NZS 3718WMKA25013



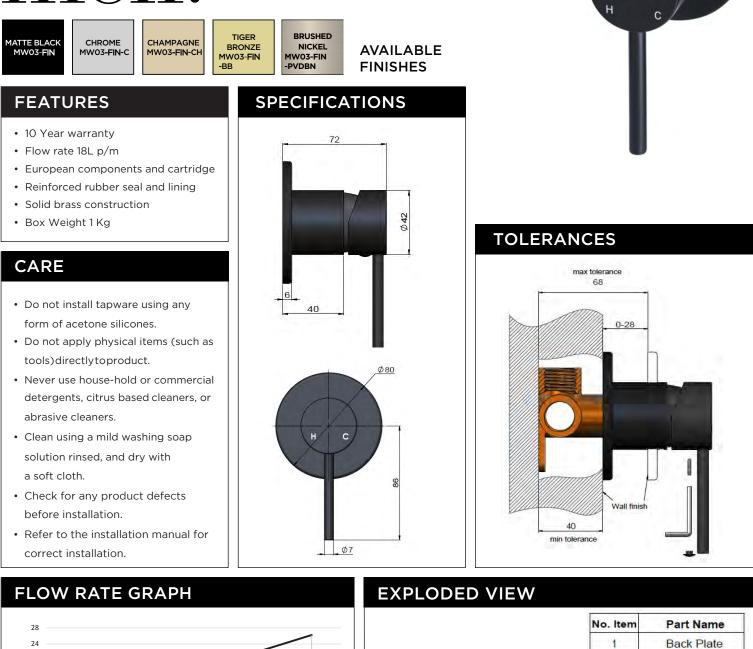
### TOLERANCES





## MW03-FIN WALL MIXER FINISH KIT

## meir.

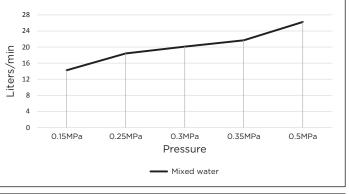


1

2

3

4



## CREDENTIALS

Watermark AS/NZS 3718WMKA25013

MW03-FIN V1

1

2

3

4

5

6

7

5

O-Ring

Copper Sleeve

Decor Cover

Handle

Screw

Decor Knob

6

7

## MW13BDY WALL MIXER CONCEALED BODY

## meir.

BRASS MW13BDY

#### AVAILABLE FINISHES

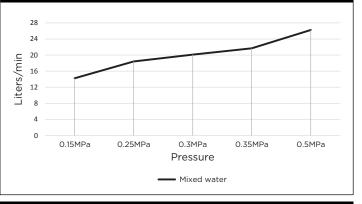
#### FEATURES

- 10 Year warranty
- Flow rate 18L p/m
- European components and cartridge
- Reinforced rubber seal and lining
- Solid brass construction

### CARE

- Do not install tapware using any form of acetone silicones.
- Do not apply physical items (such as tools)directlytoproduct.
- Never use house-hold or commercial detergents, citrus based cleaners, or abrasive cleaners.
- Clean using a mild washing soap solution rinsed, and dry with a soft cloth.
- Check for any product defects before installation.
- Refer to the installation manual for correct installation.

## FLOW RATE GRAPH



### CREDENTIALS

• Watermark AS/NZS 3718WMKA25013


#### SPECIFICATIONS



# 

### TOLERANCES






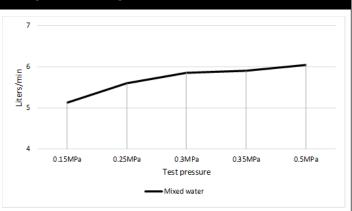


## MZ06-R HAND SHOWER

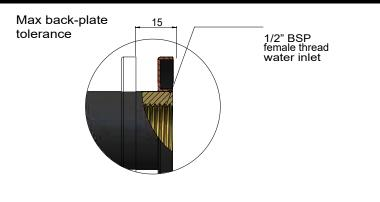
## meir.



### FLOW RATE GRAPH



#### TOLERANCES



## MZO6-R HAND SHOWER

## meir.®

### **EXPLODED VIEW**



NOTE: The hose end caps of parts (3,6) are made from a special hardened plastic to prevent the brass mount (8) from scratching.