
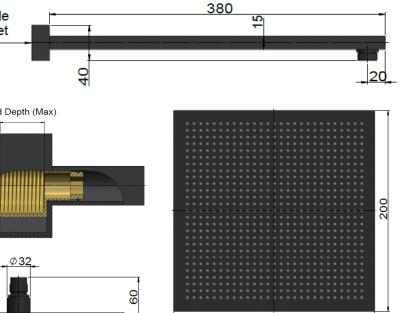
## MA0102-400 WALL SHOWER ROSE





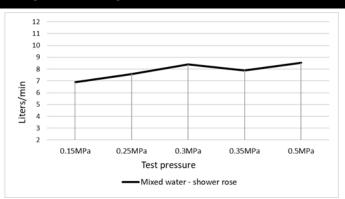
400

30

200

X X X X X X X X X

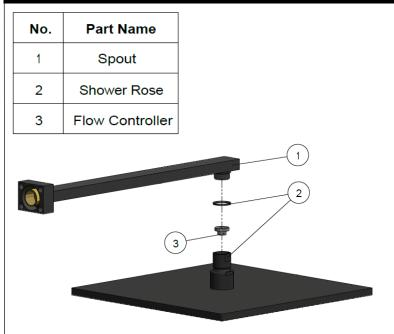
#### **FLOW RATE GRAPH**



### CREDENTIALS

- Watermark AS/NZS3718WMKA25013
- 3 Star WELS rated

## **EXPLODED VIEW**

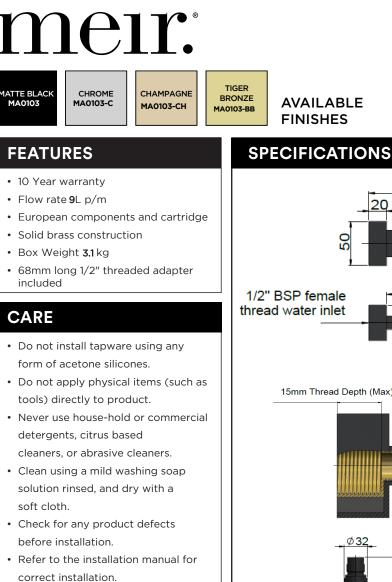


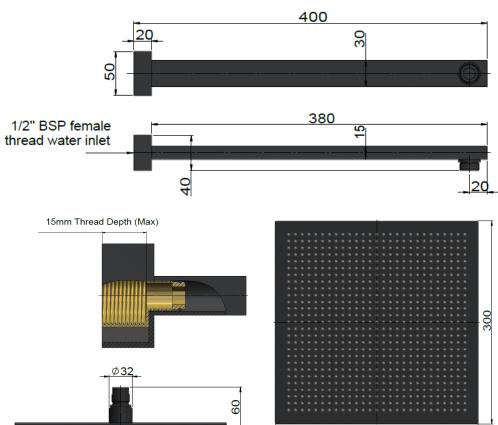
AVAILABLE **FINISHES** 

#### **SPECIFICATIONS**

correct installation.

# MA0103 WALL SHOWER ROSE



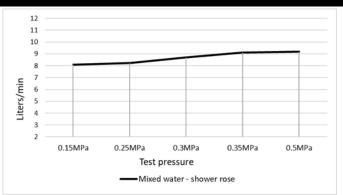


XXXXXXXXX

AVAILABLE

**FINISHES** 

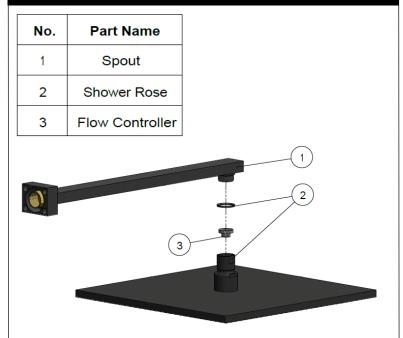
#### **FLOW RATE GRAPH**



### CREDENTIALS

- Watermark AS/NZS3718WMKA25013
- 3 Star WELS rated

## **EXPLODED VIEW**



300