# MS05-130 BATH SPOUT

# meir.

MATTE BLACK MS05-130

CHROME MS05-130-C CHAMPAGNE MS05-130-CH TIGER BRONZE MS05-130-BB BRUSHED NICKEL MS05-130 -PVDBN

AVAILABLE FINISHES

# **FEATURES**

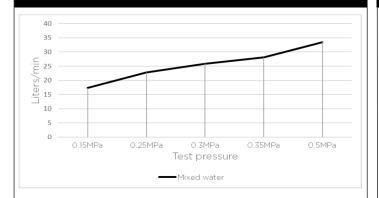
- 10 Year warranty
- Flow rate 25L p/m
- European components and cartridge
- Solid brass construction
- Box Weight 0.34 kg
- 68mm long 1/2" threaded adapter included

### **CARE**

- Do not install tapware using any form of acetone silicones.
- Do not apply physical items (such as tools) directly to product.
- Never use house-hold or commercial detergents, citrus based cleaners, or abrasive cleaners.
- Clean using a mild washing soap solution rinsed, and dry with a soft cloth.
- Check for any product defects before installation.
- Refer to the installation manual for correct installation.

# SPECIFICATIONS 1/2° BSP female thread water inlet TOLERANCE

# **FLOW RATE GRAPH**



# **CREDENTIALS**

• Watermark AS/NZS3718WMKA25013

# **EXPLODED VIEW**



NO.	Part
1	Back plate
2	O-ring
3	Spout
4	O-ring
5	Aerator

# MW03S-FIN WALL MIXER FINISH KIT

# meir.

MATTE BLACK MW03S-FIN

CHROME MW03S-FIN-C CHAMPAGNE MW03S-FIN -CH TIGER BRONZE MW03S-FIN -BB BRUSHED NICKEL MW03S-FIN -PVDBN

AVAILABLE FINISHES

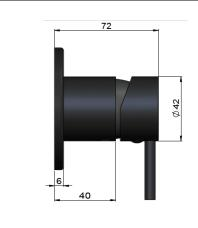
# **FEATURES**

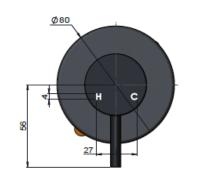
- 10 Year warranty
- Flow rate 18L p/m
- European components and cartridge
- · Reinforced rubber seal and lining
- · Solid brass construction
- Box Weight 1 Kg

## **CARE**

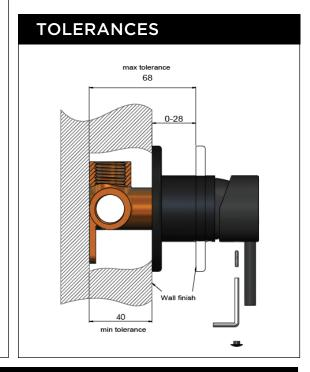
- Do not install tapware using any form of acetone silicones.
- Do not apply physical items (such as tools)directlytoproduct.
- Never use house-hold or commercial detergents, citrus based cleaners, or abrasive cleaners.
- Clean using a mild washing soap solution rinsed, and dry with a soft cloth.
- Check for any product defects before installation.
- Refer to the installation manual for correct installation.

# **SPECIFICATIONS**

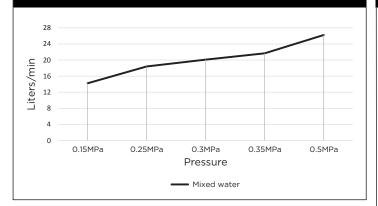








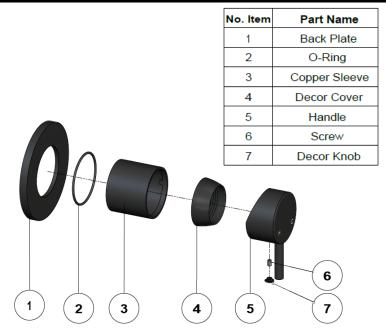
# FLOW RATE GRAPH



# CREDENTIALS

Watermark AS/NZS 3718WMKA25013

# **EXPLODED VIEW**



# MW03-FIN WALL MIXER FINISH KIT

# meir.

MATTE BLACK MW03-FIN

CHROME MW03**-FIN**-C CHAMPAGNE MW03-FIN-CH TIGER BRONZE MW03-FIN -BB BRUSHED NICKEL MW03-FIN -PVDBN

AVAILABLE FINISHES

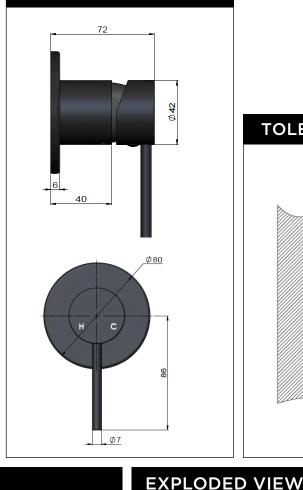
# **FEATURES**

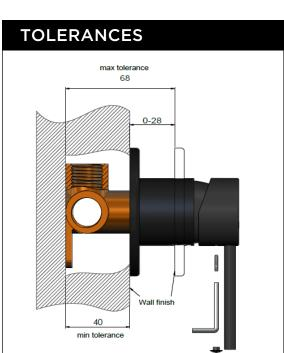
- 10 Year warranty
- Flow rate 18L p/m
- European components and cartridge
- · Reinforced rubber seal and lining
- · Solid brass construction
- Box Weight 1 Kg

### **CARE**

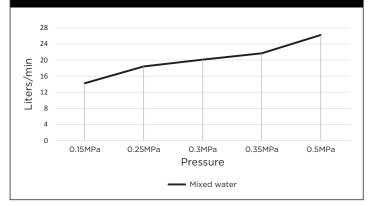
- Do not install tapware using any form of acetone silicones.
- Do not apply physical items (such as tools)directlytoproduct.
- Never use house-hold or commercial detergents, citrus based cleaners, or abrasive cleaners.
- Clean using a mild washing soap solution rinsed, and dry with a soft cloth.
- Check for any product defects before installation.
- Refer to the installation manual for correct installation.

## **SPECIFICATIONS**





# FLOW RATE GRAPH



# CREDENTIALS

Watermark AS/NZS 3718WMKA25013

# No. Item Part Name 1 Back Plate 2 O-Ring 3 Copper Sleeve 4 Decor Cover 5 Handle 6 Screw 7 Decor Knob

4

6

# MW13BDY WALL MIXER CONCEALED BODY

# meir.



AVAILABLE FINISHES

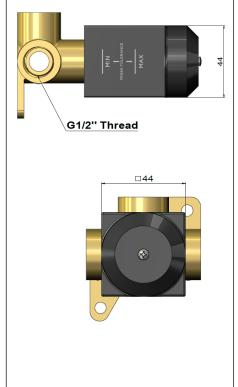
# **FEATURES**


- 10 Year warranty
- Flow rate 18L p/m
- European components and cartridge
- · Reinforced rubber seal and lining
- · Solid brass construction

## **CARE**

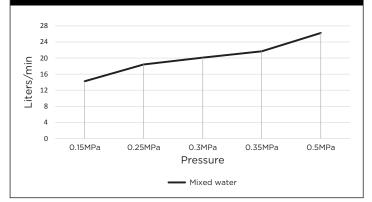
- Do not install tapware using any form of acetone silicones.
- Do not apply physical items (such as tools)directlytoproduct.
- Never use house-hold or commercial detergents, citrus based cleaners, or abrasive cleaners.
- Clean using a mild washing soap solution rinsed, and dry with a soft cloth.
- Check for any product defects before installation.
- Refer to the installation manual for correct installation.

# SPECIFICATIONS





# **FLOW RATE GRAPH**



# **CREDENTIALS**

Watermark AS/NZS 3718WMKA25013

# No. Item Part Name 1 Body 2 Screw 3 Copper Sleeve 4 D35 Cartridge 5 Nut 6 Plastic Cover 7 Screw