MW13BDY WALL MIXER CONCEALED BODY

meir.



AVAILABLE FINISHES

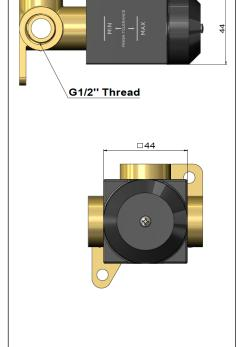
FEATURES


- 10 Year warranty
- Flow rate 18L p/m
- European components and cartridge
- · Reinforced rubber seal and lining
- · Solid brass construction

CARE

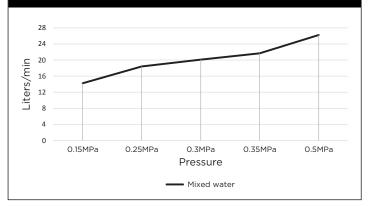
- Do not install tapware using any form of acetone silicones.
- Do not apply physical items (such as tools)directlytoproduct.
- Never use house-hold or commercial detergents, citrus based cleaners, or abrasive cleaners.
- Clean using a mild washing soap solution rinsed, and dry with a soft cloth.
- Check for any product defects before installation.
- Refer to the installation manual for correct installation.

SPECIFICATIONS





FLOW RATE GRAPH



CREDENTIALS

Watermark AS/NZS 3718WMKA25013

No. Item Part Name 1 Body 2 Screw 3 Copper Sleeve 4 D35 Cartridge 5 Nut 6 Plastic Cover 7 Screw